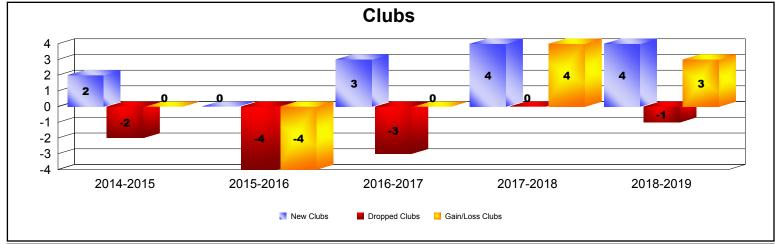
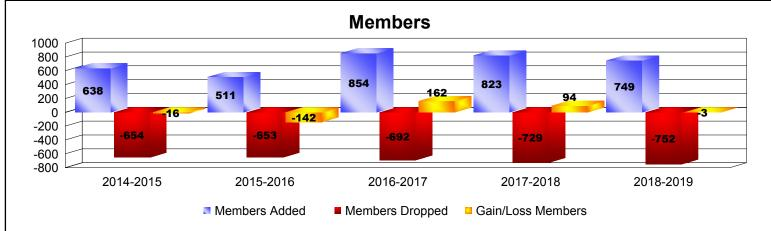
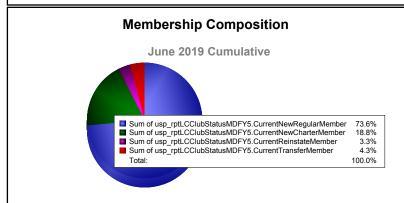
Multiple District N

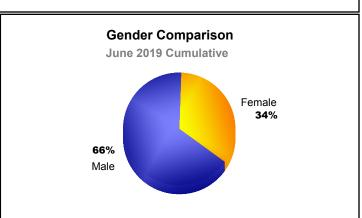
As of June 2019 Cumulative

Year	New Clubs	Dropped Clubs	Gain/ Loss Clubs	New Members	Charter Members	Reinstate Members	Transfer Members	Total Member Added	Total Members Dropped	Gain/ Loss Members
2014-2015	2	-2	0	509	59	40	30	638	-654	-16
2015-2016	0	-4	-4	464	6	25	16	511	-653	-142
2016-2017	3	-3	0	684	80	39	51	854	-692	162
2017-2018	4	0	4	635	100	47	41	823	-729	94
2018-2019	4	-1	3	551	141	25	32	749	-752	-3
Average	3	-2	1	569	77	35	34	715	-696	19









MBR0065 Page 1 of 1 10/3/2019 3:03:11PM